NEWSLETTER

University of Kentucky College of Agriculture, Food and Environment Cooperative Extension Service

ROBERTSON COUNTY FAMILY & CONSUMER SCIENCES

INSIDE THIS ISSUE

Robertson County Cooperative Extension 39 E Walnut Street P.O. Box 283 Mt. Olivet, KY 41064

Important Dates

Nov. 2

Nov. 4

Nov. 6, 20

Nov. 7

Nov. 7

Nov. 9

Nov. 9

Nov. 11

Nov. 13, 27

Nov. 14

Nov. 18

Nov. 20

Nov. 21

God's Pantry Food Drive

Read, Laugh & Learn e RCPL

4-H Beginning Sewing

4-H Craft Club- Clay Art

Dried Flower Wreath Class

Cooking through the Calendar

a Sr. Citizen's Building

Food Dehydrator Class

Methodist Church Food Drive

4-H Advanced Sewing

Cloverbuds @ RCS

4-H Vendor Event

Homemaker Meeting

Crafts & Crumbs @ Community Center











Cooperative Extension Service
Agriculture and Natural Resources
Family and Consumer Sciences
4-H Youth Development
Community and Economic Development

Educational programs of Kentucky Cooperative Extension serve all people regardless of race, color, age, sex, religion, disability, or national origin. University of Kentucky, Kentucky State University, U.S. Department of Agriculture, and Kentucky Counties, Cooperating.



Mount* Olivet

READ, LAUGH & LEARN

Laugh & Learn is a 12-month program that targets school readiness objectives. Each month offers learning activities that are relevant to children's development and will coincide to help celebrate holidays or seasonal festivities.

Each session will be held at the Robertson County Public Library.

The program is FREE and all children must be accompanied by an adult.

Lessons include a healthy snack, story, craft, music activity, fine and large motor activities, and free play.



Read Together





Paint Party Fundraiser

Join your friends as Glenda shows you how to paint the design of your choosing!

All Supplies, Food & **Drinks Included**

\$30 - Hangers \$45- Porch Leaners

Tuesday, November 21st 6 pm to --**Robertson County Community Center**

Call 606-724-5796 to Register

MUST REGISTER AND PAY BY NOV. 16



PROCEEDS GO TOWARD 4-H CAMP COST FOR 2024

Agriculture and Natural Resources Family and Consumer Sciences 4-H Youth Development Community and Economic Development

or social status and will not discriminate on the basis of race, color, ethnic origin, national origin, creed, religion, political belief, sex, sexual orientation, gender identity, gender expression, pregnancy, marital status, genetic information, age, veteran status, or physical or mental disability. University of Kentucky, Kentucky State University, U.S. Department of Agriculture, and Kentucky Counties, Cooperating.





COOKING THROUGH THE CALENDAR **NOVEMBER 9** 11 A.M.

Robertson County Senior Citizen's Building

Each attendee will receive a free 12 month recipe calendar and will be able to taste-test each dish.

Participants must be 60 years of age to participate.

Slow Cooker Buffalo Chicken Stuffed Sweet Potatoes

- 1 pound boneless skinless chicken breast
- 6 small sweet potatoes
- 1 bunch green onions, chopped (optional, for topping)
- Low-fat Greek yogurt, low-fat sour cream, or low-fat dressing (optional, for topping)

- 1 tablespoon hot pepper sauce **Buffalo sauce:**
- 1 teaspoon paprika • 1/4 teaspoon cayenne pepper•
- 1 teaspoon garlic powder
- 1/2 teaspoon onion powder
- 2 tablespoons unsalted butter, melted
 - 1 tablespoon vinegar
- 2 tablespoons water
- 1/2 tablespoon cornstarch + 1 tablespoon water
- For a hotter sauce add another 1/4-1/2 teaspoon cayenne
- Wash hands with warm water and soap, scrubbing for at least 20 seconds.
- 2. Rinse sweet potatoes under cool running water and set aside.
- 3. Add raw chicken to a slow cooker.
- 4. In a small bowl combine all buffalo sauce ingredients, reserving cornstarch. Pour sauce over the chicken. 5. Cover slow cooker with
 - and cook on high hours or on

- 40 to 50 minutes. 8. When chicken is fully cooked, remove it from the slow cooker and shred it.
- 9. Before returning the shredded chicken to the slov cooker, mix cornstarch and water together and add to the slow cooker. Whisk unti thickened. Return chicken to the slow cooker and combine with the sauce.
 - 10. When sweet potatoes are done cooking, split each c open and top with a porti of shredded buffalo chick
 - 11. Drizzle optional topping the finished sweet potat and chicken, and top wil green onions, if desired
 - 12. Refrigerate leftovers within 2 hours.

Note: To make an optional cheese cream topping, mi 8-ounce nonfat plain Gree yogurt, 1/3 cup blue chee dressing, 2 tablespoons I milk, and 1/4 teaspoon g black pepper in a small b

Makes 6 servings Serving size: 1 potato with chicken Cost per recipe: \$8.82 Cost per serving: \$1.4

Nutrition facts per servir 6g total fat; 3g saturated fat; 65mg cholesterol; 2 18g total carbohydrate; 5g total sugars; Og add protein; 0% Daily Value alue of calcium





ADULT


HEALTH BULLETIN



Download this and past issues of the Adult, Youth, Parent, and Family Caregiver Health Bulletins: http://fcs-hes.ca.uky.edu/ content/health-bulletins Robertson County Extension Office 39 East Walnut St. Mt. Olivet, KY 41064 (606) 724-5796

THIS MONTH'S TOPIC:

STRETCH YOUR BOUNDARIES — TRY YOGA!




eptember is National Yoga Month, meant to draw awareness to the many health benefits of doing yoga. If you have not practiced yoga before, there are many different reasons to try this activity.

Yoga is an ancient and complex practice, rooted in Indian philosophy. While it began as a spiritual practice, it has become popular as a way of promoting physical and mental well-being. Although classical yoga also includes other elements, yoga as practiced in the United States typically emphasizes physical postures (asanas), breathing techniques (pranayama), and meditation (dyana).

Continued on the next page





Agriculture and Natural Resources Family and Consumer Sciences 4-H Youth Development Community and Economic Development

MARTIN-GATTON COLLEGE OF AGRICULTURE, FOOD AND ENVIRONMENT

Educational programs of Kentucky Cooperative Extension serve all people regardless of economic or social status and will not discriminate on the basis of race, color, ethnic origin, national origin, creed, religion, political belief, sex, sexual orientation, gender identity, gender expression, pregnancy, marital status, genetic information, age, veteran status, physical or mental disability or reprisal or retaliation for prior civil rights activity. Reasonable accommodation of disability may be available with prior notice. Program information may be made available in languages other than English. University of Kentucky, Kentucky State University, U.S. Department of Agriculture, and Kentucky Counties, Cooperating.





Incorporating yoga into daily routines can help reduce feelings of anxiety, jitters, restlessness, and can promote clear thinking.



Continued from the previous page

Yoga offers physical and mental health benefits for people of all ages. Some of the health benefits of yoga include:

- Improved strength, balance, and flexibility:
 Slow movements and deep breathing increase blood flow and warm up muscles, while holding a pose can build strength.
- Back pain relief: Yoga is as good as basic stretching for easing pain and improving mobility in people with lower back pain. The American College of Physicians recommends yoga as a first-line treatment for chronic low back pain.
- Eased arthritis symptoms: Gentle stretches and poses can ease joint discomfort for people with arthritis, according to a Johns Hopkins review of 11 recent studies.
- Heart health benefits: Regular yoga practice reduces levels of stress and body-wide inflammation, contributing to healthier hearts. Yoga can also address several of the factors contributing to heart disease, including high blood pressure and excess weight.
- Improved sleep: Research shows that a consistent bedtime yoga routine can help you get in the right mindset and prepare your body to fall asleep and stay asleep.

- Better mood: Practicing yoga helps increase mental and physical energy, gives a boost in alertness and enthusiasm, and decreases negative feelings.
- Stress management: Incorporating yoga into daily routines can help reduce feelings of anxiety, jitters, restlessness, and can help promote clear thinking.
- Communal support: Participating in yoga classes can ease loneliness and provide an environment for group healing and support.

There are many ways to try yoga. Take a class at a local fitness center or gym, grab a friend and watch a video tutorial online together, or spend time alone practicing a few poses in solitude.

REFERENCES:

- https://www.hopkinsmedicine.org/health/wellnessand-prevention/9-benefits-of-yoga
- · https://www.nccih.nih.gov/health/yoga-what-you-need-to-know

ADULT
HEALTH BULLETIN

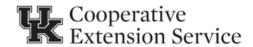
Written by: Katherine Jury, MS Edited by: Alyssa Simms Designed by: Rusty Manseau Stock images: 123RF.com LOCAL

Food Pickup for November



Nov. 2
God's Pantry @
Community Center

Nov. 11
Methodist Church @
Community Center





VALUING PEOPLE. VALUING MONEY.

OCTOBER 2023

Nichole Huff, Ph.D., CFLE | Assistant Extension Professor Family Finance and Resource Management | nichole.huff@uky.edu

TIME WELL SPENT: ORGANIZING TIPS FOR INCREASED PRODUCTIVITY

Productivity allows you to make progress on and complete necessary tasks. However, many people are not as productive as they would like to be. To be productive you must be intentional with your time and space. This can be hard to do if your spaces are cluttered or disorganized, or if you lack routines at home or work.

THE POWER OF CLUTTER

Clutter can distract from completing tasks. Whether at work or doing household chores, having organized spaces can reduce stress and improve your overall well-being. You can apply many organizational strategies to at-home and on-the-job workspaces. You can organize a home or an office over time. Start small with one drawer, closet, cabinet, or bookshelf. Then work your way through your home, garage, or office — one space at a time.

- Clear the clutter. Begin by removing visible trash or other items that need to be discarded. Broken? Toss it. No longer needed? Consider donating it to an individual or organization who could put it to use.
- 2. Group like-items. Next, sort items by purpose. Group like-items together and find a way to contain them. Use simple storage solutions (like bins, baskets, or baggies) that you already have on hand.



3. Give everything a "home." After grouping your items, be intentional about how you store them. Everything should have a "home" in your home or office. When everything has a designated space, it keeps clutter at bay. When storing an item, consider how frequently you use it and how easy it is to access.

THE POWER OF PERSONAL ROUTINES

Three powerful personal routines to establish are sleep, meal, and exercise routines. Develop a *sleep routine* by setting consistent sleep and wake times, even on the weekends. Create a set of tasks that you do before bed to signal to your body that it is time to sleep. This might include putting your phone away for the night, taking a shower, or reading a book.

Cooperative Extension Service

Educational programs of Kentucky Cooperative Extension serve all people regardless of economic or social status and will not discriminate on the basis of race, color, ethnic origin, national origin, creed, religion, political belief, sex, sexual orientation, gender identity, gender expression, pregnancy, marital status, genetic information, age, veteran status, physical or mental disability or reprisal or retaliation for prior civil rights activity. Reasonable accommodation of disability may be available with prior notice. Program information may be made available in languages other than English. University of Kentucky, Kentucky State University, U.S. Department of Agriculture, and Kentucky Counties, Cooperating.

MARTIN-GATTON COLLEGE OF AGRICULTURE, FOOD AND ENVIRONMENT





REGARDLESS OF HOW YOU CHOOSE TO ORGANIZE YOUR TIME AND SPACE, REMEMBER THAT IT MUST WORK FOR YOU.



Planning and shopping for your weekly meals in advance helps establish *meal routines*. This can minimize the daily stress of, "What's for dinner?" It can also help you plan for affordable, healthy meals. Finally, exercise routines (such as an evening walk) can ensure you get the recommended 150 to 300 minutes of exercise per week for general wellness, according to the U.S. Department of Health and Human Services.

THE POWER OF PROFESSIONAL ROUTINES

As you consider "professional" routines, note that these routines might apply to more than just paid employment. For example, you may volunteer, provide care for loved ones, or enjoy hobbies for which organizing your time might increase your productivity. Consider the 4 P's:

- Prep. Develop the routine of prepping for the next "work" day before you go to bed. This might include packing your bag and/or lunch, laying out clothes, or making a to-do list.
- Production. Create "production" routines. For example, group like-tasks together throughout your workday or gather all necessary supplies before starting a task.
- Pause. Take small, intentional breaks to help you recharge throughout the day.

 Play. Set aside time each week to focus on taking care of yourself and having fun with friends, family, or co-workers outside of work.

Regardless of how you choose to organize your time and space, remember that it must work for you. Take time to explore what works — and what doesn't — and adjust your organizational systems or routines as needed. Additionally, look for ways to incorporate organization into your routines. For example, part of your "sleep" routine might include tidying up before bed.

TIME WELL SPENT CURRICULUM

Interested in learning more? Contact your county Cooperative Extension office. Ask your FCS agent about the free four-lesson curriculum, *Time Well Spent: Productivity Skills for Success*, developed by Kentucky FCS Extension. Topics include productivity versus procrastination, organizing your time and workspace, prioritizing tasks, and work-life balance.

REFERENCES:

Huff, N., Bejda, M., May, K., & McCulley, M. (2022). *Organizing Your Time and Workspace*. University of Kentucky Family and Consumer Sciences Extension Service. #FRM-TWS.002.

Written by: Nichole Huff and Miranda Bejda | Edited by: Alyssa Simms | Designed by: Kelli Thompson | Images by: 123RF.com

Nichole Huff, Ph.D., CFLE | Assistant Extension Professor Family Finance and Resource Management | nichole.huff@uky.edu



Cooperative Extension Service

JOIN US AS WE LEARN
ABOUT MAKING
BEAUTUFUL FALL
WREATHS FROM
NATURALLY DRIED
FLOWERS.
MCTC'S ASSOCIATE
PROFESSOR OF
HORTICULTURE, CARRIE
TAYLOR.

Register Today

606-724-5796



